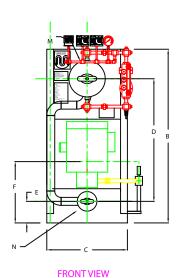
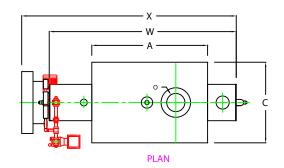
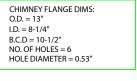
## **ZF0100HS**

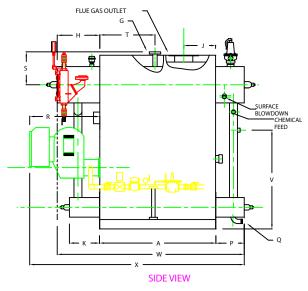


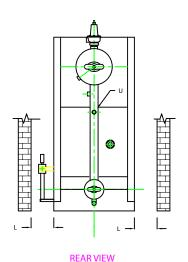
	BOILER MODEL - ZF100HS	INCHES	METRIC
Α	LENGTH OF BASE	51 1/4	1302
Α1	LENGTH OF SUPPORT FROM BASE	-	-
В	HEIGHT	76 9/16	1945
С	WIDTH OF BASE	35 1/2	902
D	CTR. LOWER DRUM TO CTR. UPPER DRUM	54	1372
E	CENTER OF LOWER DRUM TO BOTTOM	9 9/16	242
F	CENTER OF BURNER OPENING TO BOTTOM	25 7/8	657
G	OUTLET FLANGE CLASS 300	1 1/2	38
Н	DRUM CLEARANCE FROM TOP, FRONT	19 9/16	497
J	CENTER OF FLUE GAS OUTLET TO REAR	14	356
K	DRUM CLEARANCE FROM BASE, FRONT	13 3/4	349
L	TUBE REMOVAL CLEARANCE FROM BASE	18	457
М	UPPER DRUM, OD, NPS	16	406
N	LOWER DRUM, OD, NPS	8 5/8	219
0	FLUE GAS OUTLET, I.D.	8	203
Р	DRUM CLEARANCE FROM BASE, REAR	13	330
Q	BLOWDOWN, NPT	1 1/2	38
R	BURNER DIMENSION	31 1/8	791
S	CENTER OF TOP DRUM TO TOP OF OUTLET	14 1/2	368
Т	CENTER OF OUTLET TO ENCLOSURE FRONT	24 7/16	621
U	INLET, 3000 PSI ASA HALF COUPLING	1	25
٧	FEEDWATER INLET FROM BASE	43 9/16	1106
W	OVERALL BOILER LENGTH	83 13/16	2129
Х	OVERALL BOILER LENGTH W/ BURNER	95 3/8	2423

NOTE: "X" DIMENSION MAY VARY BASED ON BURNER









NOTE: DIMENSIONS SUBJECT TO CHANGE WITHOUT NOTICE CONSULT FACTORY FOR CERTIFIED DIMENSIONS.

UNILUX ADVANCED MFG., LLC. 30 COMMERCE PARK DRIVE NIKAYUNA, NY 12309 Ph; (518) 344-7490 Fax: (518) 344-7495							
THIS DRAWING EMBODIES A CONFIDENTIAL PROPRIETARY DESIGN. ALL RIGHTS FOR REPRODUCTION, MANUFACTURING OR PATENTS ARE RESERVED BY UNBLUK BOILER CORP.							
PROJECT:	-						
LOCATION:	-						
Model Sizes	ZF 100HS						
BURNER	-						
ELECTRIC	-						
SUPPLY PSI	-						
Drawn By:	RIZ RACAZA	Date:	05AUG09				
Checked By	DAVID RAMSON	Date:	05AUG09				
Drawing No.	QB00000	Scale	NTS				
File No.:	JB00000	REV.:	0				