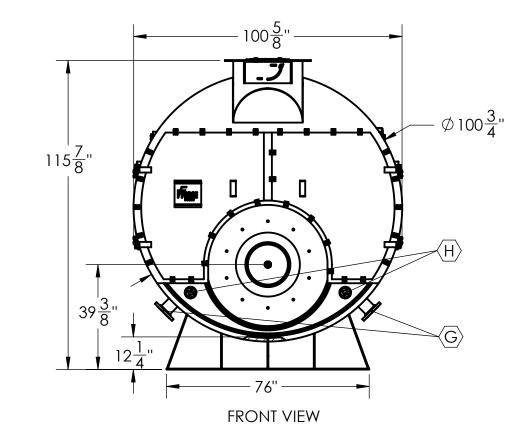
	4		3	
BOILER DATA			VENT FLANGE	DIMENSIONS
OPERATING VOLUME (USG)	2000	OD	32-1/4	
		ID	26	
	40100	B.C.D.	29	
			NO. OF HOLES	10
HEAT IMPUT (MBH)	14290		HOLE DIAMETER	3/4
OUTPUT (HP)	350			

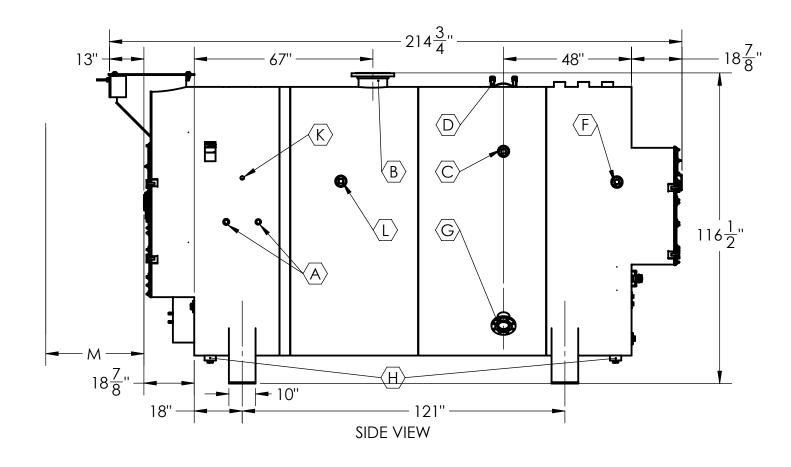
D

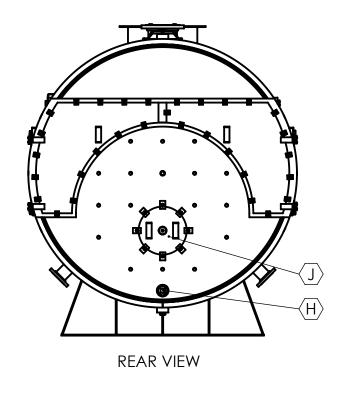
С

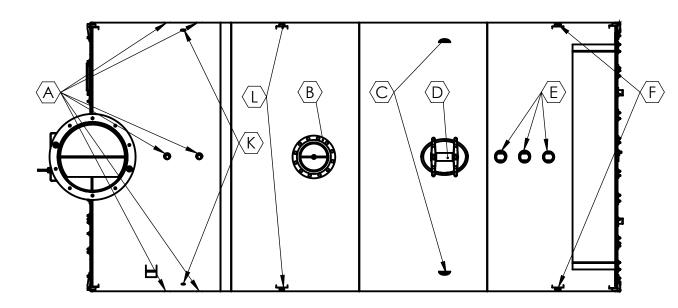
В

Α









1. ADEQUATE BOIL OUT PROCEDURES MUST BE IMPLEMENTED BEFORE BOILER PLACED IN SERVICE (SEE OPERATION MANUAL). 2. PROPER WATER TREATMENT PROGRAM IS CRITICAL TO THE OPERATION OF THIS BOILER. 3. WARRANTIES, EXPRESSED OR IMPLIED, WILL BE RENDERED NULL AND VOID IF PROPER WATER TREATMENT PROGRAM IS NOT IMPLEMENTED AND MAINTAINED. CONSULT LOCAL WATER TREATMENT SPECIALISTS FOR DESIGN AND SUPPLY OF **REQUIRED WATER TREATMENT SYSTEM.**

3

PROPRIETARY THE INFORMAT DRAWING IS TH FORCE POWER IN PART OR AS THE WRITTEN P FORCE POWER

4

4. ALL DIMENSIONS FOR REFERENCE ONLY.

	CONNECTI	ON SCHEDU	ILE			
TAG		CONNECTION				
	DESCRIPTION	DESCRIPTION SIZE (INCH) TYPE		RATTING		
A *	CONTROLS	1-1/4	HALF COUPLING	3000#		
В	STEAM OUTLETS	10	SORF FLANGE	150#		
C *	SURFACE BLOWDOWN	3	FULL COUPLING	3000#		
D	MANHOLE	12X16	ELLIPTICAL			
E	SAFETY RELIEF VALVE	3	FULL COUPLING	3000#		
F *	REVERSING CHAMBER WASHOUT	3	FULL COUPLING	3000#		
G*	CONDENSATE INLET	4	SORF FLANGE	150#		
Н	WASHOUTS	3	FULL COUPLING	3000#		
J	REAR DOOR	16				
K *	LOW FIRE HOLD	1/2	FULL COUPLING	3000#		
L*	FURNACE INSPECTION	3	FULL COUPLING	3000#		
Μ	TUBE PULL	165				

* - Owner chooses left/right installation

С

В

TOP VIEW

			UNLESS OTHERWISE SPECIFIED:		NAME	DATE	Fara	30 Commerce Park Drive		
-			DIMENSIONS ARE IN INCHES TOLERANCES:	DRAWN	SR	10/30/201	VFORCE	Niskayuna, NY, 12309, USA PH. (518) 377-2349, FAX (518) 344-7495		Δ
			ANGULAR: ± 0.25° TWO PLACE DECIMAL ± .010"	CHECKED			TITLE:	tcs-350ls (4p)		0000
			THREE PLACE DECIMAL ± .005" SURFACE FINISH	ENG APPR.						535122 2_SM
AND CONFIDENTIAL				MFG APPR.				Boiler ASSY		Vorking\535122 ing\53512_SM
ION CONTAINED IN THIS			INTERPRET GEOMETRIC TOLERANCING PER: ANSI Y14.5	Q.A. COMMENTS:						: D:\Wor Working
IE SOLE PROPERTY OF . ANY REPRODUCTION			material SEE NOTE 1				SIZE I	DWG. NO.	REV	nt Name ame: D:\
A WHOLE WITHOUT	NEXT ASSY	USED ON	FINISH SEE NOTE 3				C	53512_SM		awing No
IS PROHIBITED.	APPLICATION DO NOT SCALE		DO NOT SCALE DRAWING	DRAWING		SCALE: 1:48 WEIGHT: 26445.16 SHEET 1 OF 1		SW CC SW Dro		
1	2							1		